



- Voltage Supply 480-600V
- OLED Display for easy Diagnostic & Configuration
- All types of Firing and Control Modes available
- Complies with EMC
- RS485 and USB port

#### **CD AUTOMATION**

**POWERED BY INNOVATION** 





REVEX the REVO on demand Innovation in Power Control Build your REVEX



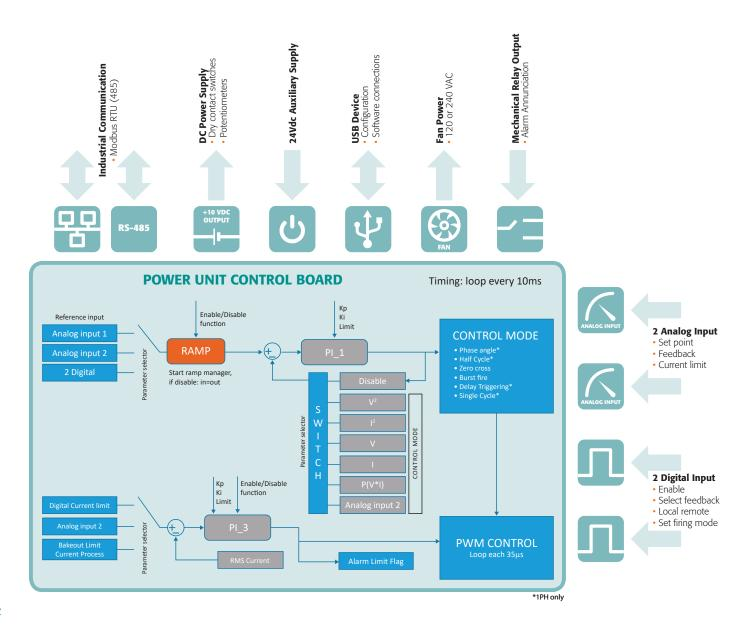
# 1000

# WITH REVEX "YOU WILL FIND YOUR SOLUTION"

## **REVEX flexibility is built on its control circuitry**

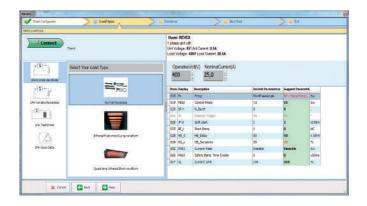
REVEX is a real Universal Unit where you can select:

- Input signal in digital mode, no link jumpers inside
- Firing mode: Single cycle, Half cycle, Burst, Phase Angle, Delayed Triggering, different types of adjustable ramp
- Control Mode (V, V2, I, I2, VxI)
- Communication RS485 with Modbus® protocol std.
- Two Analog input
- Two Digital input
- USB port to program REVEX, should you ever need to re-program from your ordered configuration
- With the units already programmed you can simply switch On and Go
- Save money and time straight out the box without the need to read a long manual
- Save money with REVEX and only pay for functionality you need (see the following pages)





## **CONFIGURATOR SOFTWARE**



#### **FAST TUNE**

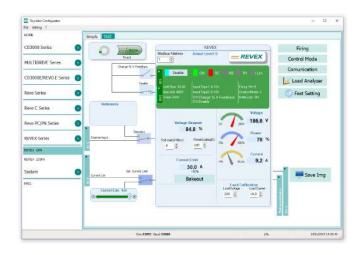
The all new powerful Thyristor Configurator Software allows you to configure all CD Automation products quickly and easily by using the FAST MODE. Simply select your application and the load type picture appears automatically, providing a list of suggested parameter settings. Depending on your application requirements, you can accept or make manual adjustments and when ready, download direct to the thyristor unit.

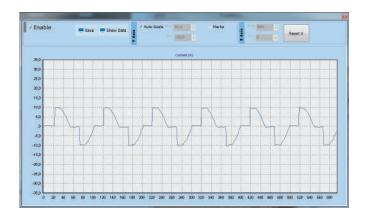
#### **TEST UNIT**

The TEST page is very useful when installing & commissioning CD Automation products as well as finding process issues or fine tuning at a later stage.

You can read, write, enable and disable key values and parameters to test your load. Examples include; reading voltage, current and power values, or current limit status, changing input types between analog or SSR, control (feedback) modes V, I and VxI, or select firing types half cycle, single cycle, burst firing, delayed triggering, phase angle and soft start.

The new 'Load Analyzer' (a small oscilloscope) can be activated from this page, see below.





#### **LOAD ANALYZER**

Provides real-time information of the output waveform, where you can select up to 10 process variables to help the operator determine if the waveform is in line with process expectations. Also useful for trouble shooting.



## **REVEX THE POWER CONTROLLER ON DEMAND**

## **REVEX offers total software and hardware flexibility**

Available in a multitude of configurations:

- 16 different modes for 1 Phase Units
- 8 different modes for 2 and 3 Phase Units

#### **REVEX:** superb flexibility in software and hardware

- Build your unit in line with Process Demand
- Typical examples shown below
- Full list can be found in the Options Tab (see pages 8, 10 & 12)
- Field Bus available (see page 14)
- · Modbus communication as standard







1 Phase Power Control units in 30, 35 & 40A sizes with and without front panel display. Version without display can be programmed via the USB port.







Shown are 1, 2 or 3 Phase Power Control units in 60 and 90A sizes.

Available with or without fuses

on the 60A and 90A units.







## **EVERY PRODUCT IS COMPREHENSIVELY TESTED**

- Auxiliary Voltage test
- Current Sensor Calibration
- Analog Inputs Test and Calibration
- Digital inputs Test and Calibration (Example Heater Break Alarm)
- Customization of REVEX based on Customer Code
- Digital Communication Test in Modbus®
- Each REVEX have its own Precision Report that is safely stored in CD Automation secure database
- · Unit fully tested for Input, Output and Control Mode and Firing

#### WITH THIS TYPE OF PROCEDURE WE ELIMINATE HUMAN MISTAKES

## **PRODUCTION**

REVEX Product Line is Robotized to maintain quality standards and product repeatability





Another Robotized vehicle

## **PRODUCT MIGRATION**

Older products are smoothly replaced with REVEX, guaranteeing painfree transition

# **《文字》與圖**

# **REVEX FEATURES AND DIMENSIONS**

	DESCRIPTION	REVEX 1PH	REVEX 2PH	REVEX 3PH	REVEX PA
	CODE	RX1	RX2	RX3	RXP
	Max voltage 480V	•	•	•	•
	Max voltage 600V	•	•	•	•
LOAD	Single phase	•			
TYPE	3 phase load star no neutral or delta		•	•	•
	3 phase load star with neutral			•	•
	3 phase load open delta	•			
	SSR 4:30VDC	•	•	•	•
INPUT	4:20 mA	•	•	•	•
TYPE	0:10 Vdc	•	•	•	•
	Potentiometer	•	•	•	•
	Single Cycle	•			
	Half Cycle	•			
	Burst Firing	•	•	•	•
FIRING	Phase Angle	•			•
	Delayed Triggering	•			•
	Zero Crossing	•	•	•	•
	Open Loop	•	•	•	•
	Voltage	•	•	•	•
ONTROL	Voltage square	•	•	•	•
MODE	Current	•	•	•	•
	Current square	•	•	•	•
	Power V x I	•	•	•	•
	Current Limit CL	0			0
	Heater Break Alarm + SCR Short Circuit	0	0	0	0
PTIONS	Fuse	0	0	0	0
	Display	0	0	0	0
	Load Analyzer	•	•	•	•
сомм.	Modbus® RTU	•	•	•	•
	CURRENT	SIZE	SIZE	SIZE	SIZE
		600V Max	600V Max	600V Max	600V Max
	30	SR6	SR9	SR10	
	35	SR6	SR9	SR10	SR25
	40	SR6	SR9	SR10	
	50				SR25
CURRENT	60	SR24	SR25	SR25	
	75				SR25
	90	SR25	SR25	SR25	SR25
	120	SR15	SR16	SR17	
	150	SR15	SR16	SR17	
	180	SR15	SR16	SR17	
	210	SR15	SR16	SR17	
	280	S10	2xS10		

Standard ○ Option





## **REVEX FAMILY SIZE AND DIMENSIONS**

REVEX is a fully universal product range based upon powerful microprocessor technology. Available from 30A to 280A and single phase (1PH) plus 2PH & 3PH to drive 3 phase loads, its key benefit is its universality allowing inputs, all firing and control modes to be configured via front OLED display or via your personal computer and CD Automation's Configurator Software using USB port.

- When you buy REVEX, you also buy CD Automation's experience and know-how to drive your application
- With FastSetting you click on your application and you download the correct recipe
- You can build your REVEX in 13 different solutions
- Only pay for what you need



**SR6** H 121 x W 36 x D 185 - 0,61 kg



**SR9** H 121 x W 72 x D 185 - 1,15 kg



**SR10** H 121 x W 108 x D 185 - 1,76 kg



**SR24** H 169 x W 116 x D 183 - 2,10 kg



**SR25** H 180 x W 116 x D 183 - 2,35 kg



**SR15** H 273 x W 93 x D 170 - 3,60 kg



**SR16** H 273 x W 186 x D 170 - 7,00 kg



**SR17** H 273 x W 279 x D 170 - 10,60 kg



**\$10** H 350 x W 120 x D 230 - 6,50 kg



2xS10 H 350 x W 240 x D 230 - 12,70 kg

## **REVEX 1PH**









SIZE SR6 SIZE SR24 SIZE SR15 SIZE S10

#### **Technical Specification**

**Dimensions:** See size and dimensions on page 7

Normal Resistance, Infrared Short, Medium and Long, Transformer Primary, Cold resistance and SiC elements Load type:

Inputs: 4:20mA, 0:10V, SSR and ModBus as std.

Half Cycle, Single Cycle, Burst Firing, Delayed Triggering, Phase Angle with or without Soft Start Firing mode:

**Control Mode:** Voltage, Current and Power or V2 and I2 with additional Transfer to VxI

RS485 port. RTU Modbus® Protocol **Communication:** 

Port integrated for configuration in safety mode (No Load and Auxiliary Voltage needed) Unit Powered Through USB

**Approvals:** Comply with EMC **Dual Current Limit:** For peak and RMS value

#### **Option**

· All options are shown below with the relevant model code

• HB Alarm to diagnose partial or Total Load Failure and Thyristor Short Circuit

• A very easy and Powerful Configurator Software is available Free of Charge on www.cdautomation.com

## **Option Code Table (digit 12)**

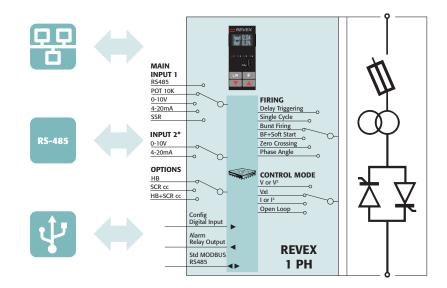
REVEX 1	PH from 3	0 to 40A			REVI	X 1PH fro	om 60 to 2	280A			Discount EXAMPLE
Current Limit	Heater Break	Display		Option Code (digit 12)	Current Limit	Heater Break	Fuse	Display		Option Code (digit 12)	for REVEX 1PH 150A 480V CE*
Y	Y	Y	Full option price list (FOPL)	0	Y	Y	Y	Y	Full option price list (FOPL)	0	
					Y	Y	Y	N	Discount	1	-5% less than FOPL
Y	Y	N	Discount	2	Y	Y	N	N	Discount	2	-7% less than FOPL
Y	N	N	Discount	3	Y	N	N	N	Discount	3	-10% less than FOPL
N	N	N	Discount	4	N	N	N	N	Discount	4	-14% less than FOPL
					Y	Y	N	Y	Discount	5	-2% less than FOPL
Y	N	Y	Discount	6	Y	N	N	Y	Discount	6	-5% less than FOPL
N	N	Y	Discount	7	N	N	N	Y	Discount	7	-9% less than FOPL
					N	Y	Y	N	Discount	8	-9% less than FOPL
N	Y	Y	Discount	9	N	Y	N	Y	Discount	9	-6% less than FOPL
					N	N	Y	Y	Discount	А	-7% less than FOPL
					N	N	Y	N	Discount	В	-12% less than FOPL
					N	Y	Y	Y	Discount	С	-4% less than FOPL
N	Y	N	Discount	D	N	Y	N	N	Discount	D	-11% less than FOPL
					Y	N	Y	N	Discount	E	-8% less than FOPL
					Y	N	Y	Y	Discount	F	-3% less than FOPL



# **REVEX 1PH CODING**



**ORDER CODE:** 



REVE	X 1PH	R	X	1	ı	-	-	_	
CURRENT	FUSES				4	5	6	Note	ı
description	description					code			
30A	External Fuse (not incl	uded in	basic pri	ce)	0	3	0		
35A	External Fuse (not incl	uded in	basic pri	ce)	0	3	5		
40A	External Fuse (not incl	uded in	basic pri	ce)	0	4	0		1
60A	Fixed Fuses Included				0	6	0		1
90A	Fixed Fuses Included				0	9	0		1
120A	Fixed Fuses Included				1	2	0		7
150A	Fixed Fuses Included				1	5	0		1
180A	Fixed Fuses Included				1	8	0		1
210A	Fixed Fuses Included				2	1	0		1
280A	Fixed Fuses Included				2	8	0		

MAX VOLTAGE	7	Note
description	code	
480V	4	
600V	6	

MAIN SUPPLY VOLTAGE	8	Note
description	code	
24Vdc	4	

MAIN INPUT	9	Note
description	code	
SSR	S	
0:20mA	В	
4:20mA	Α	
0:10V	V	
10KPot	K	

FIRING	START OPTION	10	Note
description	description	code	
Single Cycle	No Soft Start	С	
Siligle Cycle	Linear Soft Starter	S	
	No Soft Start	Н	
Half Cycle	Linear Soft Starter	L	
	Soft Start for short wave Infrared Lamp	1	
Burst Firing	No Soft Start	В	
buist rilling	Linear Soft Starter	J	
Dhaca Angla	No Soft Start	Р	
Phase Angle	Linear Soft Starter	Е	
Dolovod Triggoring	No Soft Start	D	
Delayed Triggering	Linear Soft Starter	T	
Zoro Crossing	No Soft Start	Z	
Zero Crossing	Linear Soft Starter	R	

CONTROL MODE	11	Note
description	code	
Open Loop	0	
Voltage	U	
Voltage Square	Q	
Current	I	
Current Square	A	
Power VxI	W	
External Feedback	Х	

11

12 13

14 15 16

OPTION	12	Note
description	code	
Option code - see previous page table	_	

FAN VOLTAGE	13	Note
description	code	
No Fan < 90A	0	
Fan 24Vdc ≥ 90A	3	

APPROVALS	14	Note
description	code	
CE EMC For European Market	0	

LOAD TYPE	15	Note
description	code	
1 PH Normal Resistance	0	
1 PH IRSW Infrared Short Wave	1	
1 PH MoSi2 Heaters	2	
1 PH SiC Heaters	3	
1 PH Transformer Coupled with Normal Resistance	4	
1 PH Transformer Coupled with MoSi2 Heaters	5	
1 PH Transformer Coupled with SiC Heaters	6	
1 PH Transformer Coupled with UV Lamp	7	

VERSION	16	Note
description	code	
Standard Version - N°1 Modbus® RTU std.	0	

<b>Configuration Cable</b>	1	2	3				
ORDER CODE	С	С	X				
description	Micro USB Cable for REVEX and REVO C						

## **REVEX 2PH**









SIZE SR9

SIZE SR25

SIZE SR16

SIZE 2xS10

#### **Technical Specification**

**Dimensions:** See size and dimensions on page 7

Load type: Normal Resistance, Infrared Short, Medium and Long waveform

**Inputs:** 4:20mA, 0:10V, SSR and Modbus® as std.

Firing mode: Burst Firing, Zero Crossing.

**Control Mode:** Voltage, Current and Power or V2 and I2 Communication: RS485 port. RTU Modbus® Protocol

**USB:** Port integrated for configuration in safety mode (No Load and Auxiliary Voltage needed) Unit Powered Through USB

**Approvals:** Comply with EMC

#### **Option**

• All options are shown below with the relevant model code

• HB Alarm to diagnose partial or Total Load Failure and Thyristor Short Circuit

• A very easy and Powerful Configurator Software is available Free of Charge on www.cdautomation.com

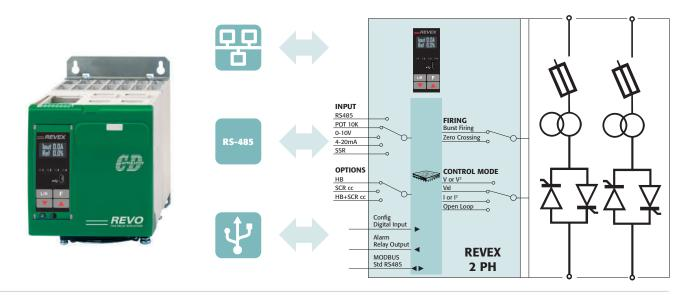
## **Option Code Table (digit 12)**

REVEX 2PH fr	om 30 to 40A			REVEX 2	PH from 60	to 280A			Discount EXAMPLE
Heater Break	Display		Option Code (digit 12)	Heater Break	Fuse	Display		Option Code (digit 12)	for REVEX 2PH 150A 480V CE*
Y	Y	Full option price list (FOPL)	0	Y	Y	Y	Full option price list (FOPL)	0	
				Y	Y	N	Discount	1	-4% less than FOPL
Y	N	Discount	2	Y	N	N	Discount	2	-7% less than FOPL
N	N	Discount	3	N	N	N	Discount	3	-9% less than FOPL
				Y	N	Y	Discount	4	-3% less than FOPL
N	Y	Discount	5	N	N	Y	Discount	5	-5% less than FOPL
				N	Y	Y	Discount	6	-2% less than FOPL
				N	Y	N	Discount	7	-6% less than FOPL

N Option you want removed



# **REVEX 2PH CODING**



#### **ORDER CODE:**

	1	2	3	4	5	6		7	8	9	10	11	12	13	14	15	16
REVEX 2PH	R	X	2	_	_	_	-	_	_	_	_	_	_	_	_	_	_

CONTROL MODE

CURRENT	FUSES	4	5	6	Note
description	description		code		
30A	External Fuses (not included in basic price)	0	3	0	
35A	External Fuses (not included in basic price)	0	3	5	
40A	External Fuses (not included in basic price)	0	4	0	
60A	Fixed Fuses Included	0	6	0	
90A	Fixed Fuses Included	0	9	0	
120A	Fixed Fuses Included	1	2	0	
150A	Fixed Fuses Included	1	5	0	
180A	Fixed Fuses Included	1	8	0	
210A	Fixed Fuses Included	2	1	0	
280A	Fixed Fuses Included	2	8	0	

description	code	
Open Loop	0	
Voltage	U	
Voltage Square	Q	
Current	I	
Current Square	Α	
Power VxI	W	
External Feedback	Χ	

11

MAX VOLTAGE	7	Note
description	code	
480V	4	
600V	6	

OPTION	12	Note
description	code	
Option code - see previous page table	_	

MAIN SUPPLY VOLTAGE	8	Note
description	code	
24Vdc	4	

FAN VOLTAGE	13	Note
description	code	
No Fan < 60A	0	
Fan 24Vdc ≥ 60A	3	

MAIN INPUT	9	Note
description	code	
SSR	S	
0:20mA	В	
4:20mA	A	
0:10V	V	
10KPot	K	

APPROVALS	14	Note
description	code	
CE EMC For European Market	0	

FIRING	START OPTION	10	Note
description	description	code	
Burst Firing	No Soft Start	В	
Zero Crossing	No Soft Start	Z	

LOAD TYPE	15	Note
description	code	
Normal Resistive Load with 3 Phase Star without neutral Connection	0	
Normal Resistive Load with 3 Phase Delta Connection	1	
IRSW Infrared Short wave with 3 Phase Star Connection	2	
IRSW Infrared Short wave with 3 Phase Delta Connection	3	

VERSION	16	Note
description	code	
Version 2019-2020 - N°1 Modbus® RTU std.	0	
Version from 2021 - N°1 Modbus® RTU std.	1	1

Notes: 1: Available only for 60-90A - Compact Unit

#### **Configuration Cable**

	1	2	3				
ORDERING CODE	С	С	X				
description	Micro USB Cable for REVEX and REVO C						

## **REVEX 3PH**







SIZE SR10 SIZE SR25

#### **Technical Specification**

**Dimensions:** See size and dimensions on page 7

**Load type:** Normal Resistance, Infrared Short, Medium and Long

Inputs: 4:20mA, 0:10V, SSR and Modbus® as std.

Firing mode: Burst Firing, Zero Crossing

Control Mode: Voltage, Current and Power or V2 and I2 with additional Transfer to VxI

Communication: RS485 port. RTU Modbus® Protocol

USB: Port integrated for configuration in safety mode (No Load and Auxiliary Voltage needed) Unit Powered Through USB

**Approvals:** Comply with EMC

#### **Option**

• All options are shown below with the relevant model code

• HB Alarm to diagnose partial or Total Load Failure and Thyristor Short Circuit

#### **Tools**

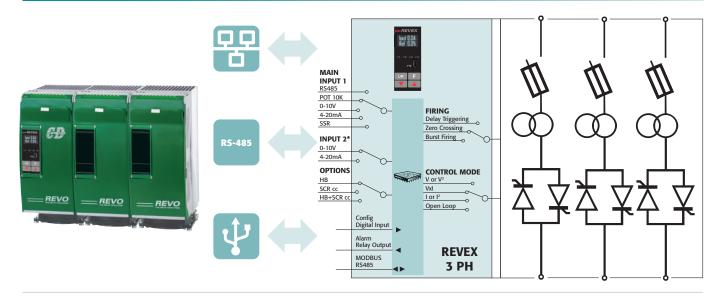
• A very easy and Powerful Configurator Software is available Free of Charge on www.cdautomation.com

Y It serves my project

## **Option Code Table (digit 12)**

REVEX 3PH fr	rom 30 to 40A			REVEX 3	PH from 60	to 280A			Discount EXAMPLE
Heater Break	Display		Option Code (digit 12)	Heater Break	Fuse	Display		Option Code (digit 12)	for REVEX 3PH 150A 480V CE*
Y	Y	Full option price list (FOPL)	0	Y	Y	Y	Full option price list (FOPL)	0	
				Y	Y	N	Discount	1	-3% less than FOPL
Y	N	Discount	2	Y	N	N	Discount	2	-6% less than FOPL
N	N	Discount	3	N	N	N	Discount	3	-8% less than FOPL
				Y	N	Y	Discount	4	-3% less than FOPL
N	Y	Discount	5	N	N	Y	Discount	5	-5% less than FOPL
				N	Y	Y	Discount	6	-2% less than FOPL
				N	Y	N	Discount	7	-5% less than FOPL

# **REVEX 3PH CODING**



#### **ORDER CODE:**

	1	2	3	4	5	6		7	8	9	10	11	12	13	14	15	16
REVEX 3PH	R	X	3	_	_	_	-	_	_	_	_	_	_	_	_	_	_

CURRENT	FUSES	4	5	6	Note
description	description		code		
30A	External Fuses (not included in basic price)	0	3	0	
35A	External Fuses (not included in basic price)	0	3	5	
40A	External Fuses (not included in basic price)	0	4	0	
60A	Fixed Fuses Included	0	6	0	
90A	Fixed Fuses Included	0	9	0	
120A	Fixed Fuses Included	1	2	0	
150A	Fixed Fuses Included	1	5	0	
180A	Fixed Fuses Included	1	8	0	
210A	Fixed Fuses Included	2	1	0	

MAX VOLTAGE	7	Note
description	code	
480V	4	
600V	6	

MAIN SUPPLY VOLTAGE	8	Note
description	code	
24Vdc	4	

MAIN INPUT	9	Note
description	code	
SSR	S	
0:20mA	В	
4:20mA	Α	
0:10V	V	
10KPot	K	

FIRING	START OPTION	10	Note
description	description	code	
Burst Firing	No Soft Start	В	
Zero Crossing	No Soft Start	Z	

CONTROL MODE	11	Note
description	code	
Open Loop	0	
Voltage	U	
Voltage Square	Q	
Current	I	
Current Square	Α	
Power VxI	W	
External Feedback	Х	

OPTION	12	Note
description	code	
Option code - see previous page table	_	

FAN VOLTAGE	13	Note
description	code	
No Fan < 60A	0	
Fan 24Vdc ≥ 60A	3	

APPROVALS	14	Note
description	code	
CE EMC For European Market	0	

LOAD TYPE	15	Note
description	code	
Normal Resistive Load with 3 Phase Star Connection with neutral	0	
Normal Resistive Load with 3 Phase Delta or Star Connection	1	
IRSW Infrared Short wave with 3 Phase Star Connection with neutral	2	
IRSW Infrared Short wave with 3 Phase Delta or Star Connection	3	

VERSION	16	Note
description	code	
Version 2019-2020 - N°1 Modbus® RTU std.	0	
Version from 2021 - N°1 Modbus® RTU std.	1	1

Notes: 1: Available only for 60-90A - Compact Unit

#### **Configuration Cable**

	1	2	3		
ORDERING CODE	С	С	х		
description	Micro USB Cable for REVEX and REVO				

## **REVEX PA**

#### The power controller REVEX PA is the latest born in the REVEX family



SIZE SR25

The REVEX PA is a three-phase unit with higher functions compare to the other REVEX 3PH models, because it is able to carry out phase angle firing with or without Current Limit. REVEX PA is therefore a unit suitable for driving inductive loads, such as three-phase transformers. The algorithms inside the unit allow the control of the power even for special loads, such as MoSi2 and SiC heating elements.

It is suitable for controlling both normal resistive loads and short, medium or long wave infrared lamps. Compared to the REVEX 3PH series, it has junctions with a high I<sup>2</sup>t suitable for managing the current peaks typical of IRSW (ultra short) lamps even on the smallest sizes such as 35A and 50A.

The unit can also be controlled through the analogue input (4-20 mA / 0-10V) or via Modbus® serial communication.

The microprocessor allows different firing modes including Burst Firing, Phase Angle, Delayed Triggering, Zero Crossing.

The control can take place in Voltage, Current, Power or V2 and I2 with Transfer to VxI.

Another feature of our unit is the integrated USB port to configure the instrument in safe mode, without the aid of the connected load and auxiliary voltage. During setup, the unit is powered directly via USB.

#### **Technical Specification**

**Dimensions:** See size and dimensions on page 7 **Display:** Oled display always present

**Load type:** Normal Resistance, Infrared Short, Medium and Long

Inputs: 4:20mA, 0:10V, SSR and Modbus® as std.

Firing mode: Burst Firing, Phase Angle, Delayed Triggering, Zero Crossing

Control Mode: Voltage, Current and Power or V2 and I2 with additional Transfer to VxI

Communication: RS485 port. RTU Modbus® Protocol

USB: Port integrated for configuration in safety mode (No Load and Auxiliary Voltage needed) Unit Powered Through USB

**Approvals:** Comply with EMC

#### **Option**

· All options are shown below with the relevant model code

• HB Alarm to diagnose partial or Total Load Failure and Thyristor Short Circuit

#### **Tools**

• A very easy and Powerful Configurator Software is available Free of Charge on www.cdautomation.com

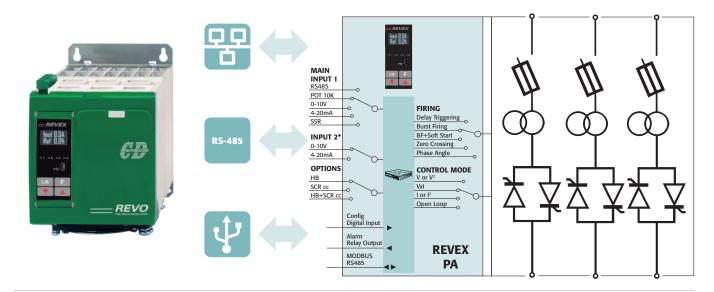
## **Option Code Table (digit 12)**

REVEX PA from 35 to 90A						
Current Limit	Heater Break					
Y	Y					
Y	N					
N	N					
N	Y					

	Option Code (digit 12)
	2
	3
	4
	D
ľ	

N Option you want removed
Y It serves my project

# **REVEX PA CODING**



#### **ORDER CODE:**

	1	2	3	4	5	6		7	8	9	10	11	12	13	14	15	16
REVEX PA	R	Х	P	_	_	_	-	_	_	_	_	_	_	_	_	_	_

CURRENT	FUSES	4	5	6	Note
description	description	(	code		
35A	Fixed Fuses Included	0	3	5	
50A	Fixed Fuses Included	0	5	0	
75A	Fixed Fuses Included	0	7	5	
90A	Fixed Fuses Included	0	9	0	

MAX VOLTAGE	7	Note
description	code	
480V	4	
600V	6	

MAIN SUPPLY VOLTAGE	8	Note
description	code	
24Vdc	4	

MAIN INPUT	9	Note
description	code	
SSR	S	
0:20mA	В	
4:20mA	Α	
0:10V	V	
10KPot	K	

FIRING	START OPTION	10	Note
description	description	code	
Burst Firing	No Soft Start	В	
Duist rilling	Linear Soft Starter	J	
Dhaca Angla	No Soft Start	Р	
Phase Angle	Linear Soft Starter	Е	
Dalamad Triananina	No Soft Start	D	
Delayed Triggering	Linear Soft Starter	T	
7 Ci	No Soft Start	Z	
Zero Crossing	Linear Soft Starter	R	

CONTROL MODE	11	Note
description	code	
Open Loop	0	
Voltage	U	
Voltage Square	Q	
Current	I	
Current Square	Α	
Power VxI	W	
External Feedback	Х	

OPTION	12	Note
description	code	
Option code - see previous page table	_	

FAN VOLTAGE	13	Note
description	code	
Fan 24Vdc	3	

APPROVALS	14	Note
description	code	
CE EMC For European Market	0	

LOAD TYPE	15	Note
description	code	
Normal Resistance	0	
IRSW Infrared Short Wave	1	
MoSi2 Heaters	2	
SiC Heaters	3	
Transformer Coupled with Normal Resistance	4	
Transformer Coupled with MoSi2 Heaters	5	
Transformer Coupled with SiC Heaters	6	
Transformer Coupled with UV Lamp	7	

VERSION	16	Note
description	code	
N°1 Modbus® RTU std.	0	

#### **Configuration Cable**

	1	2	3				
ORDERING CODE	С	С	х				
description	Micro USB Cable for REVEX and REVO C						



# **FIELD BUS Module**



#### **Technical Specification**

- Up to n°14 REVEX can be connected for each terminal module
- · Secondary communication port to connect REVO HMI
- Main process variable available
- 24Vdc Power Supply
- Simplified configuration

	1	2		3	4	5	6	7		8	9	10	11	12	13	14	15	16
ORDER CODE	Т	U	-	R	S	4	8	5	-	_	_	_	_	_	_	_	_	_

FIELD BUS OR COMMUNICATION	8	9	10	
description	(	code		note
N° 1 Modbus TCP + N° 1 Modbus RTU slave	T	С	Р	
N° 1 ProfiNet IO + N° 1 Modbus RTU slave	Р	N	Т	
N° 1 ProfiBus DP + N° 1 Modbus RTU slave	Р	D	Р	
N° 1 Ethernet IP + N° 1 Modbus RTU slave	Е	ı	Р	

SECONDARY COMMUNICATION PORT	11	
description	code	note
None	0	
Modbus TCP slave	1	1

CONFIGURATION	12	13	14	
description	(	ode		note
REVEX 1-2-3PH / REVEX PA	R	٧	Χ	

Note (1): Not available with Modbus TCP Field Bus Communication (T-C-P on digit 8-9-10)

Note (2): It's possible to manage from 1 to 14 zones with basic read and write configuration (see the Manual). If you need a different version please use the code "00".

N° ZONES	15	16	
description	со	de	note
Not configured	0	0	2
1 zone	0	1	
2 zones	0	2	
3 zones	0	3	
4 zones	0	4	
5 zones	0	5	
6 zones	0	6	
7 zones	0	7	
8 zones	0	8	
9 zones	0	9	
10 zones	1	0	
11 zones	1	1	
12 zones	1	2	
13 zones	1	3	
14 zones	1	4	

# **DIN-RAIL mount semiconductor fusing**

## **Protection for your REVEX 1-2-3PH 30-40A power controllers**

For efficient protection of your REVEX power controller, use semiconductor fuses to ensure a long life.

All Fuses should be rated at 25% more than Power Controller rating.

The semiconductor I<sup>2</sup>T should be 30% less than REVEX Power Controller I<sup>2</sup>T.

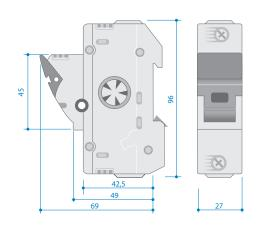




# **CE version**

SPAKE	FU2E2				
Unit	Amp Rating	l²T (A2 Sec)	Code	Diameter	Length
30A	40	525	FU1451/40A	14	51
35A	50	1260	FU1451/50A	14	51
40A	50	1260	FU1451/50A	14	51

FUSE a	FUSE and FUSE HOLDER			
Unit	1PH (1 off)	2PH (3 off)	3PH (3 off)	
30A	FFH1451/40A (1 off)	FFH1451/40A (3 off)	FFH1451/40A (3 off)	
35A	FFH1451/50A (1 off)	FFH1451/50A (3 off)	FFH1451/50A (3 off)	
40A	FFH1451/50A (1 off)	FFH1451/50A (3 off)	FFH1451/50A (3 off)	





# **GENERAL FEATURES**

0.1	lay Software	
	OLED display on front Unit	This display improves the operator interface and delivers use-friendly intuitive messages
0.2	Diagnostic	Powerful diagnostics provides clear alarm notification in plain English on the OLED display
0.3	Fully Software Configurable	REVEX is fully Software configurable
0.4	Layer based Firmware	Layered software design means that new application or customer software can be written without a complete software debug, resulting in faster upgrades and a stable platform
Elect	trical Features	
1.1	Current rating	30 to 280A for 1-2-3 Phase unit (280A Not Available on 3 Phase)
1.2	Voltage	480-600V
1.3	Integrated Fuse	Reduces labour time and cabinet space compared to external fusing whilst benefiting from internal fan cooling helping to reduce fuse temperature
1.4	Quick and easy access to Fuses	Fuses and thyristors are mounted directly behind the front panel door. Fuses not included in size 30-35-40A (see page 14 to have External Fuse + Fuse Holder)
Firin	g & Control Mode	
2.1	Universal firing mode	Half Cycle, Single Cycle, Burst Firing, Delayed Triggering Phase Angle and Soft Start
2.2	Current Control	This feature is available for both RMS and peak Control
2.3	Voltage Control	Normally used when Voltage Control Mode is selected
2.4	Power Control	Normally used when Power Control Mode is selected
2.5	Universal Input	The std analog inputs 4:20mA and 0:10V and SSR Configurable via Software
2.6	Universal Control Mode	REVEX can be configured for Current, Voltage Power feed back or open loop
2.7	External Feed Back	External selection of the Control Mode (Feedback) via 0-10V signal
Com	munication	
3.1	Modbus® RTU	Standard
3.2	USB device on front unit for configuration	Allows the user to easily and safely configure the REVEX unit by powering through the USB connection only, without connecting a
		standard voltage line supply
Extra	a Features	standard voltage line supply
<b>Extra</b> 4.1	Features  Special Algorithm for Short Wave form IR  Lamp	Using half cycle firing and soft start curve to minimize lamp flickering
	Special Algorithm for Short Wave form IR	
1.1 1.2	Special Algorithm for Short Wave form IR Lamp	Using half cycle firing and soft start curve to minimize lamp flickering  Automatically select the correct parameters for your application via Configurator Software
4.1 4.2 4.3	Special Algorithm for Short Wave form IR Lamp Automatic Selection of the configuration	Using half cycle firing and soft start curve to minimize lamp flickering  Automatically select the correct parameters for your application via Configurator Software by using the wiring and load type icons via PC configuration software  Alarm for Partial or Total Load Failure and Short Circuit on SCR with Electromechanical Relay
4.1 4.2 4.3	Special Algorithm for Short Wave form IR Lamp  Automatic Selection of the configuration  HB and Sc Alarm	Using half cycle firing and soft start curve to minimize lamp flickering  Automatically select the correct parameters for your application via Configurator Software by using the wiring and load type icons via PC configuration software  Alarm for Partial or Total Load Failure and Short Circuit on SCR with Electromechanical Relay output 1A at 30Vdc or 0,5A at 125Vac
4.1 4.2 4.3 4.4 4.5	Special Algorithm for Short Wave form IR Lamp  Automatic Selection of the configuration  HB and Sc Alarm  Heater Bakeout  High precision measurement	Using half cycle firing and soft start curve to minimize lamp flickering  Automatically select the correct parameters for your application via Configurator Software by using the wiring and load type icons via PC configuration software  Alarm for Partial or Total Load Failure and Short Circuit on SCR with Electromechanical Relay output 1A at 30Vdc or 0,5A at 125Vac  Protects heater elements on start-up by eliminating problems caused by moisture ingress
1.1 1.2 1.3 1.4 1.5	Special Algorithm for Short Wave form IR Lamp  Automatic Selection of the configuration  HB and Sc Alarm  Heater Bakeout  High precision measurement (True RMS Value for V, I and VxI)	Using half cycle firing and soft start curve to minimize lamp flickering  Automatically select the correct parameters for your application via Configurator Software by using the wiring and load type icons via PC configuration software  Alarm for Partial or Total Load Failure and Short Circuit on SCR with Electromechanical Relay output 1A at 30Vdc or 0,5A at 125Vac  Protects heater elements on start-up by eliminating problems caused by moisture ingress  ≤1%  Easy to use and powerful Configurator Software, available free of charge
4.1 4.2 4.3 4.4 4.5 4.6	Special Algorithm for Short Wave form IR Lamp  Automatic Selection of the configuration  HB and Sc Alarm  Heater Bakeout  High precision measurement (True RMS Value for V, I and VxI)  Free configuration Software	Using half cycle firing and soft start curve to minimize lamp flickering  Automatically select the correct parameters for your application via Configurator Software by using the wiring and load type icons via PC configuration software  Alarm for Partial or Total Load Failure and Short Circuit on SCR with Electromechanical Relay output 1A at 30Vdc or 0,5A at 125Vac  Protects heater elements on start-up by eliminating problems caused by moisture ingress  ≤1%  Easy to use and powerful Configurator Software, available free of charge
4.1 4.2 4.3 4.4 4.5 4.6 <b>Gene</b>	Special Algorithm for Short Wave form IR Lamp  Automatic Selection of the configuration  HB and Sc Alarm  Heater Bakeout  High precision measurement (True RMS Value for V, I and VxI)  Free configuration Software	Using half cycle firing and soft start curve to minimize lamp flickering  Automatically select the correct parameters for your application via Configurator Software by using the wiring and load type icons via PC configuration software  Alarm for Partial or Total Load Failure and Short Circuit on SCR with Electromechanical Relay output 1A at 30Vdc or 0,5A at 125Vac  Protects heater elements on start-up by eliminating problems caused by moisture ingress  ≤1%  Easy to use and powerful Configurator Software, available free of charge from www.cdautomation.com
4.1 4.2 4.3 4.4 4.5	Special Algorithm for Short Wave form IR Lamp  Automatic Selection of the configuration  HB and Sc Alarm  Heater Bakeout  High precision measurement (True RMS Value for V, I and VxI)  Free configuration Software  eral Features and Approvals Industry-leading and Serviceability  Enable troubleshooting with helpful thermal	Using half cycle firing and soft start curve to minimize lamp flickering  Automatically select the correct parameters for your application via Configurator Software by using the wiring and load type icons via PC configuration software  Alarm for Partial or Total Load Failure and Short Circuit on SCR with Electromechanical Relay output 1A at 30Vdc or 0,5A at 125Vac  Protects heater elements on start-up by eliminating problems caused by moisture ingress  ≤1%  Easy to use and powerful Configurator Software, available free of charge from www.cdautomation.com  Generous sizing of Thyristors and Thermal Parts using high efficency Heatsink  Internal temperature sensor detects over-current or high cabinet temperature and raises alarm



#### Italy

CD Automation Srl Via Picasso, 34/36 20025 Legnano MI

Italy **T** +39 0331 577479 **F** +39 0331 579479
sales@cdautomation.com www.cdautomation.com

#### **United Kingdom**

CD Automation UK Ltd Unit 9 Harvington Business Park
Brampton Road, Eastbourne
East Sussex, BN22 9BN
England
T +44 1323 811100
info@cdautomation.co.uk

www.cdautomation.co.uk

#### India

M/s Toshcon CD Automation Pvt. Ltd. H1 - 75 Gegal Industrial Area Ajmer - 305023 (Raj.) India

**T** +91 145 2791112 **T** +91 145 6450601/2/3 sales.cd@toshcon.com www.cdautomation.in